Oregon's Weekly Surveillance Summary Novel Coronavirus (COVID-19)

Published September 23, 2020

### Background

**Oregon Public Health Division** 

COVID-19 Weekly Report data will be finalized every Sunday at 11 p.m. PDT, and the report will be published on Wednesday. Please note that the data reported here are continually being updated. For daily up-to-date information, visit the OHA COVID-19 web page: <u>https://govstatus.egov.com/OR-OHA-COVID-19</u>.

As of 11 p.m. Sunday, September 20, there have been 30,995 cases of COVID-19 reported to the Oregon Health Authority. Of these, 1,514 (4.9%) are "presumptive" cases—i.e., people with COVID-19-like symptoms and close contact with a confirmed case, but who did not have a confirmatory laboratory test. Though not confirmed, presumptive cases are highly likely to have COVID-19, given their specific symptoms and known exposure. Presumptive cases are encouraged to seek testing to confirm that they do have COVID-19. Presumptive cases who test positive are recategorized as confirmed cases.

These data represent a snapshot of COVID-19 risk factors and clinical and demographic characteristics of cases, and they include data on cases with pending investigations. Not all cases have been interviewed at the time of this report. The data shown in this report come from Oregon's electronic disease surveillance system for reportable diseases.

During the week of September 13–September 19,<sup>\*</sup> 18,840 Oregonians were tested for COVID-19, and 6.2% of them had a positive result.<sup>†</sup> Not all positive tests represent new cases; some are from specimens collected from people who had already been counted as presumptive cases. The number includes tests done at all locations, including commercial non-hospital-based laboratories, hospital laboratories and Oregon State Public Health Laboratory.

#### Weekly Report Summary

During Monday, September 14, through Sunday, September 20, OHA recorded 1,511 new cases of COVID-19 infection—up 17% from last week's tally of 1294. The number of Oregonians newly tested rose 8%, to 18,840, and the percentage of tests that were positive rose from 5.6% to 6.2%. Eighteen Oregonians were reported to have died in association with COVID-19, compared to 29 last week. One hundred and sixteen Oregonians were hospitalized, up from 83 in the previous week. The 30,995 cases reported in Oregon to date computes to 732 cases per 100,000 Oregonians; of these, 529 Oregonians—1.7% of all cases reported to date—have died in association with COVID-19, giving a mortality rate of 12.5 deaths per 100,000 Oregonians. Recent data on mortality in Oregon, including deaths related to COVID-19, are available at https://public.tableau.com/profile/oha.center.for.health.statistics.

The age group with the highest incidence of reported infection continues to be 20–29-year-olds. Persons <30 years of age have accounted for 37% of reported cases but only 9% of hospitalizations and 0.6% of deaths, Reported COVID-19 case rates decrease in subsequent decades of life, but hospitalization and death rates increase with age; 247 (48%) of the 511 deaths have been among persons at least 80 years of age, and 377 (74%) in persons 70 and older. Additional data are available at

https://public.tableau.com/profile/oregon.health.authority.covid.19#!/vizhome/OregonCOVID-19CaseDemographicsandDiseaseSeverityStatewide/DemographicData.

<sup>\*</sup> This date range aligns with CDC's "MMWR week."

<sup>&</sup>lt;sup>†</sup> Does not include antibody (serology) tests. Percent positivity is now calculated using specimen collection date.

Oregon's Weekly Surveillance Summary Novel Coronavirus (COVID-19)

**Oregon Public Health Division** 

Published September 23, 2020

### **Clinical Characteristics, Risk Factors and Demographic Characteristics**

Figure 1 shows the number of cases reported by week of onset and epidemiologic link. Figure 2 shows the number of sporadic cases reported by week of onset and race. Figure 3 shows the number of sporadic cases reported by week of onset and ethnicity. Figure 4 provides information on signs and symptoms from all COVID-19 cases. Of 30,995 cases, 23,712 (76.5%) reported having signs and symptoms of COVID-19. The most commonly reported symptoms are cough (n=15,786, 50.9%) and headache (n=14,977, 48.3%). Figure 3 provides information on the percentage of COVID-19 cases that report symptoms. Figure 4 provides information on risk factors from all COVID-19 cases. The most common risk factors are having contact with a known COVID-19 case prior to symptom onset (n=21,176, 68.3%) and having underlying medical conditions (n=13,985, 45.1%). Note that a person may report more than one sign/symptom or risk factor.

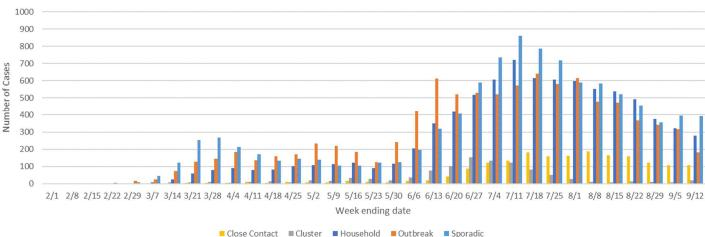
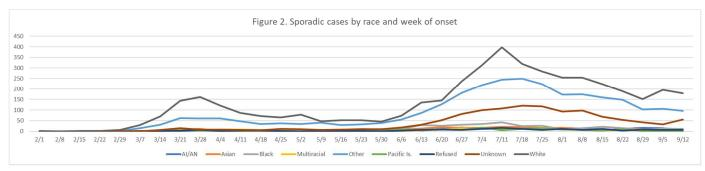


Figure 1. Epidemiologic link of COVID-19 cases by week of onset

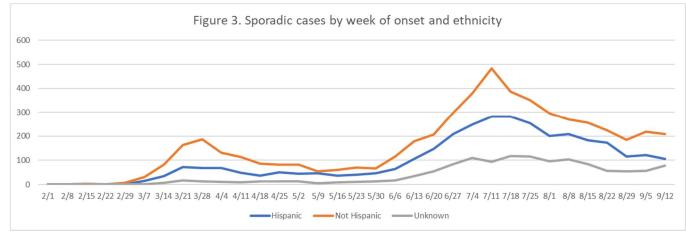
Where displayed by week in this report, case data are categorized by week of reported symptom onset, not by date of case report. This results in reduced numbers in the most recent week or more due to reporting lags.



Oregon's Weekly Surveillance Summary Novel Coronavirus (COVID-19)

**Oregon Public Health Division** 

### Published September 23, 2020



#### Epidemiologic link designations

Sporadic: Cases who do not have known exposure to another case or outbreak.

Outbreak: Cases who have a shared, defined exposure with at least one other case. For example, a defined exposure could be an event, a workplace, a congregate facility, etc.

Cluster: Cases who had contact with another case, but the exposure is not well defined. For example, cases from two households who interacted many times prior to illness onset.

Household: Cases who were exposed to another case in their household.

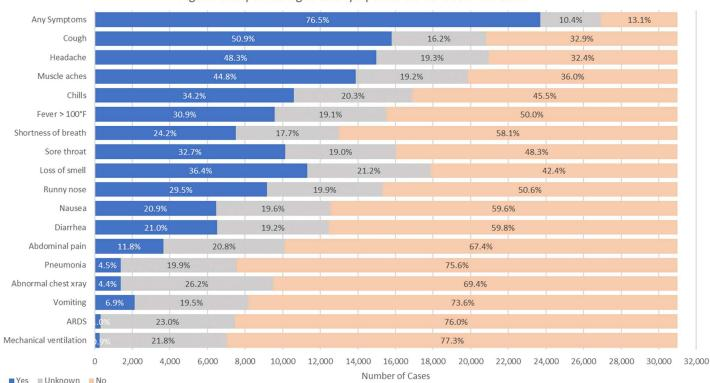
Close contact: Cases who were exposed to another case, not in their household. This designation was added on 7/15.

Due to the lag between case reporting and case investigation, the proportion of cases categorized as sporadic is high in the most recent week or more; some of these cases will be recategorized after investigation is completed.

Oregon's Weekly Surveillance Summary Novel Coronavirus (COVID-19)

**Oregon Public Health Division** 

### Published September 23, 2020



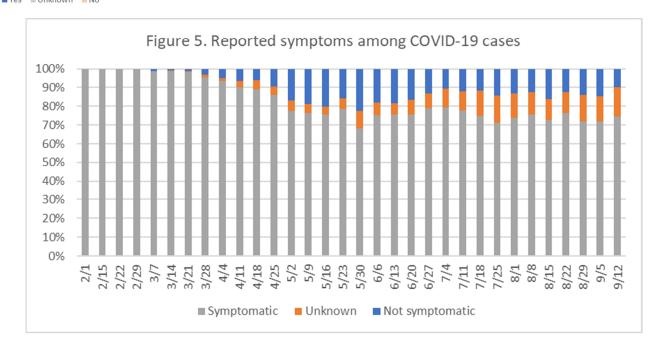


Figure 4. Reported signs and symptoms for all COVID-19 cases

Oregon's Weekly Surveillance Summary Novel Coronavirus (COVID-19)

### Oregon Public Health Division

### Published September 23, 2020

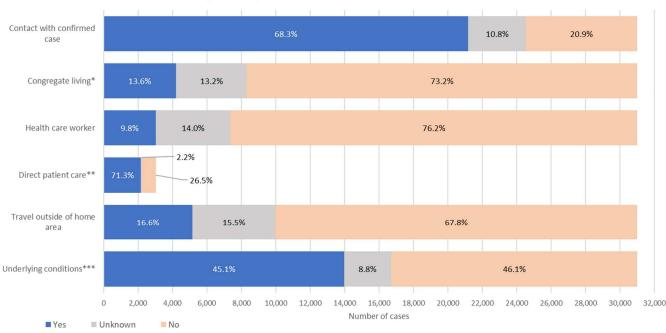


Figure 6. Reported risk factors from all COVID-19 cases

\*Congregate living situations include, but are not limited to, long-term care facilities, group homes, prisons, and shelters. Data include people with confirmed cases who live or work in congregate living situations.

\*\*Direct patient care is only asked if a case is a healthcare worker or volunteer. The denominator is the number of healthcare workers or volunteers. \*\*\*Underlying medical conditions include cardiovascular disease, chronic liver disease, chronic lung disease, chronic renal disease, current or former smoker, diabetes mellitus, immunocompromised condition, neurologic and neurodevelopmental conditions, obesity, or other chronic diseases.

The following tables show the demographic characteristics for all COVID-19 cases. Tables 1 and 2 show case counts and severity by demographic categories. Figures 7 and 8 show the case demographic distribution by week of onset. Tables 3 and 4 show race and ethnicity, respectively. Figures 9 and 10 show race and ethnicity by week of onset, respectively.

Table 1. S	Severity a	and rates of COVI	D-19 by se	ex	
•	~				

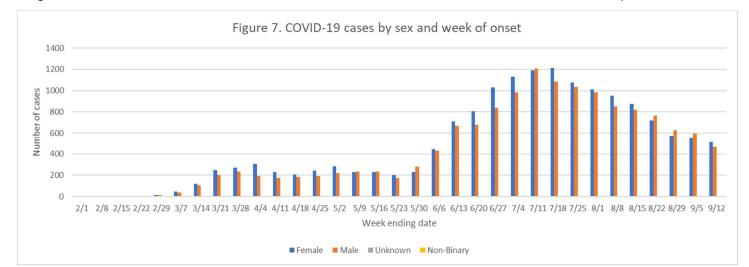
Sex	Cases	% of total cases	Cases per 100,000 <sup>a</sup>	Hospitalized	% Hospitalized	Deaths	Case fatality
Male	14,888	48.0%	692.2	1267	8.5%	303	2.0%
Female	16,009	51.7%	744.4	1126	7.0%	226	1.4%
Non-Binary	3	0%	n/a	0	0.0%	0	0%
Not available	95	0%	n/a	2	2.1%	0	0%
Total	30,995	100.0%	731.6	2,395	7.7%	529	1.7%

<sup>a</sup> Population data were compiled from the 2019 Annual Oregon Population Report, which is produced by the Population Research Center, Portland State University

Oregon's Weekly Surveillance Summary Novel Coronavirus (COVID-19)

**Oregon Public Health Division** 

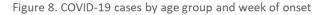
### Published September 23, 2020

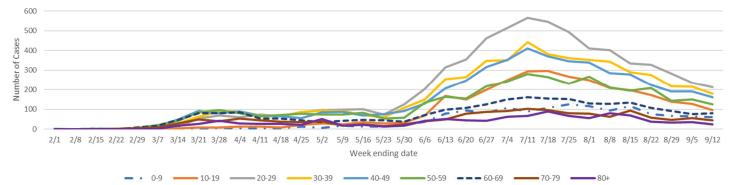


#### Table 2. Severity and rates of COVID-19 by age group

Age group	Cases	% of total cases	Cases per 100,000ª	Hospitalized	% Hospitalized	Deaths	Case fatality
0-9	1,459	4.7%	304.0	25	1.7%	0	0%
10-19	3,220	10.4%	648.2	30	0.9%	0	0%
20-29	6,709	21.6%	1208.2	160	2.4%	3	0%
30-39	5,472	17.7%	945.3	196	3.6%	4	0%
40-49	5,066	16.3%	932.3	283	5.6%	11	0.2%
50-59	3,953	12.8%	738.8	395	10.0%	36	0.9%
60-69	2,469	8.0%	457.7	466	18.9%	82	3.3%
70-79	1,511	4.9%	444.3	467	30.9%	138	9.1%
80+	1,123	3.6%	669.9	373	33.2%	255	22.7%
Not available	13	0.0%	-	0	-	0	0.0%
Total	30,995	100.0%	731.6	2,395	7.7%	529	1.7%

<sup>a</sup>Population data were compiled from the 2019 Annual Oregon Population Report, which is produced by the Population Research Center, Portland State University





Oregon's Weekly Surveillance Summary Novel Coronavirus (COVID-19)

**Oregon Public Health Division** 

### Published September 23, 2020

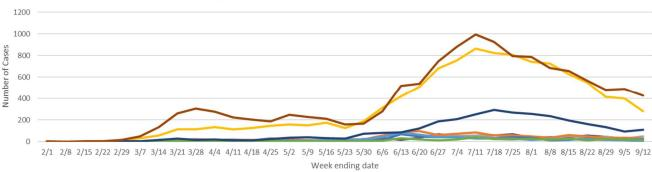
#### Table 3. Severity and rates of COVID-19 by race<sup>a</sup>

Race	Cases	% of total cases	Cases per 100,000 <sup>b</sup>	Hospitalized	% Hospitalized	Deaths	Case fatality
White	12,745	41.1%	356.4	1304	10.2%	349	2.7%
Black	1,050	3.4%	1300.6	95	9.0%	12	1.1%
Asian	919	3.0%	507.4	89	9.7%	19	2.1%
American Indian/Alaska Native	791	2.6%	1623.0	77	9.7%	12	1.5%
Pacific Islander	573	1.8%	3449.3	83	14.5%	7	1.2%
Other	10,685	34.5%	n/a	573	5.4%	57	0.5%
>1 race	575	1.9%	286.1	29	5.0%	8	1.4%
Not available	3,657	11.8%	n/a	145	4.0%	65	1.8%
Total	30,995	100.0%	731.6	2,395	7.7%	529	1.7%

<sup>a</sup>During the case investigation, people are asked to self-report their race, ethnicity, tribal affiliation, country of origin, or ancestry.

<sup>b</sup>National Center for Health Statistics (NCHS). Estimates of the resident population of the U.S. by year, county, age, bridged race, Hispanic origin, and sex (Vintage 2018). 2) Census Bureau Population Estimates: U.S. Census bureau, Population Division, Annual Estimates of the Resident Population by Age, Sex, Race, and Hispanic Origin for counties (Vintage 2018)

°10,406 (97.4%) of the 10,685 persons who identify as "Other" race also self-identify as Hispanic or Latino.



#### Figure 9. COVID-19 cases by race and week of onset



Ethnicity	Case count	% of total cases	Cases per 100,000ª	Hospitalized	% Hospitalized	Deaths	Case fatality
Hispanic	12,225	39.4%	2248.1	670	5.5%	72	0.6%
Non-Hispanic	15,263	49.2%	413.3	1534	10.1%	368	2.4%
Not available	3,507	11.3%	n/a	191	5.4%	89	2.5%
Total	30,995	100.0%	731.6	2,395	7.7%	529	1.7%

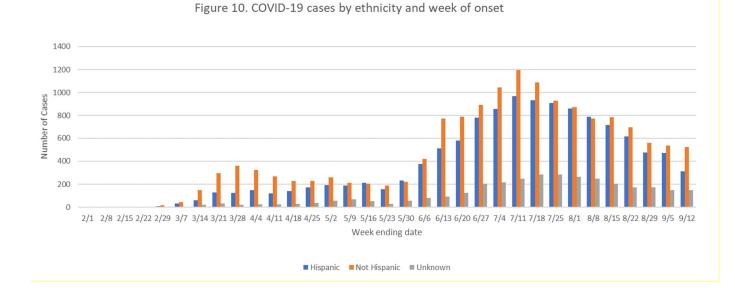
—AI/AN ——Asian ——Black ——Multiracial ——Other ——Pacific Is. ——Refused ——Unknown ——White

<sup>a</sup>National Center for Health Statistics (NCHS). Estimates of the resident population of the US by year, county, age, bridged race, Hispanic origin, and sex (Vintage 2018). 2) Census Bureau Population Estimates: U.S. Census bureau, Population Division, Annual Estimates of the Resident Population by Age, Sex, Race, and Hispanic Origin for counties (Vintage 2018)

Oregon's Weekly Surveillance Summary Novel Coronavirus (COVID-19)

**Oregon Public Health Division** 

### Published September 23, 2020



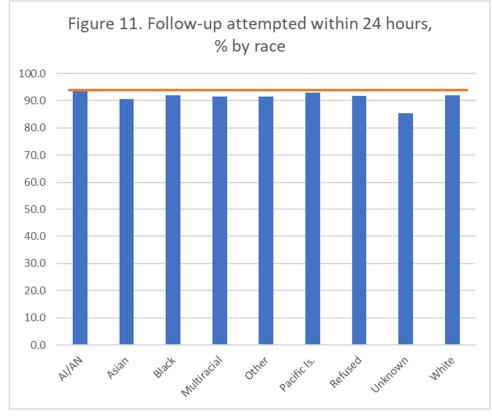
Oregon's Weekly Surveillance Summary Novel Coronavirus (COVID-19)

Published September 23, 2020

#### Follow-up

**Oregon Public Health Division** 

Figure 11 shows the percentage of cases that were called within 24 hours of being reported to public health by race. Figure 12 shows the percentage of cases that were called within 24 hours of being reported to public health by ethnicity. Figure 13 shows the percentage of cases that were interviewed, by race. Figure 14 shows the percentage of cases that were interviewed, by race. Figure 14 shows the percentage of cases that were interviewed, by race.

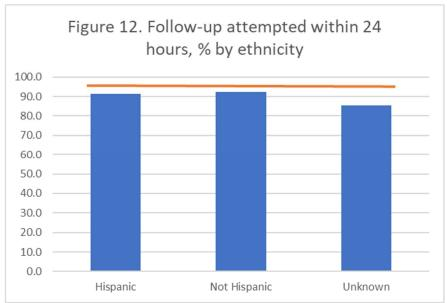


<sup>a</sup> Race and ethnicity data are collected when cases are interviewed. Race and ethnicity data for cases that were not interviewed are abstracted from laboratory reports and medical records if it is available.

<sup>b</sup> The orange line represents the state metric for timely follow up for all cases: 95%.

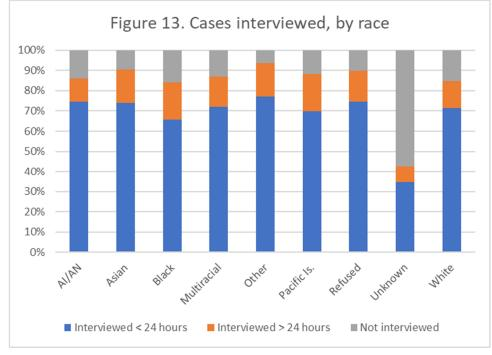
Oregon's Weekly Surveillance Summary Novel Coronavirus (COVID-19)

### Oregon Public Health Division



<sup>a</sup> Race and ethnicity data are collected when cases are interviewed. Race and ethnicity data for cases that were not interviewed are abstracted from laboratory reports and medical records if it is available.

<sup>b</sup> The orange line represents the state metric for timely follow up for all cases: 95%

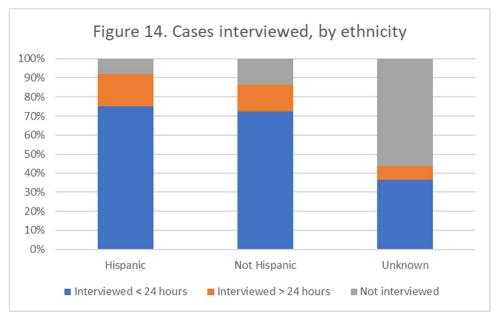


<sup>a</sup> Race and ethnicity data are collected when cases are interviewed. Race and ethnicity data for cases that were not interviewed are abstracted from laboratory reports and medical records if it is available.

### Published September 23, 2020

Oregon's Weekly Surveillance Summary Novel Coronavirus (COVID-19)

### Oregon Public Health Division



<sup>a</sup> Race and ethnicity data are collected when cases are interviewed. Race and ethnicity data for cases that were not interviewed are abstracted from laboratory reports and medical records if it is available.

### Published September 23, 2020

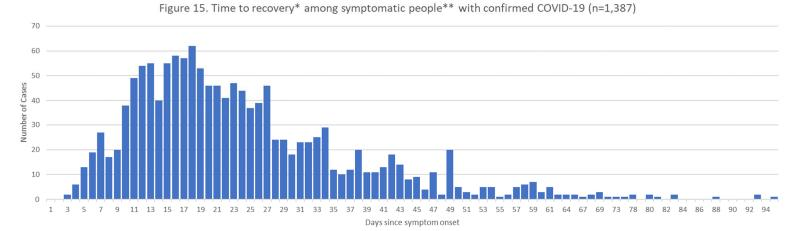
Oregon's Weekly Surveillance Summary Novel Coronavirus (COVID-19)

Published September 23, 2020

#### Recovery

**Oregon Public Health Division** 

OHA staff periodically call people with reported COVID-19 who experienced fever, cough, shortness of breath or diarrhea and were initially interviewed before May 1, when OHA changed its definition of recovery, to inquire about resolution of symptoms. This group includes 1,884 people who were all diagnosed before mid-April and have not succumbed to their illness. Among these, 1,682 (88.8%) are considered to have recovered, and a recovery date is available for 1,387 people; their time to recovery is depicted in Figure 15. Of these 1,884 people, 16 (0.8%), have not yet recovered; and recovery status is not available for 186 (9.8%). People are assumed to have recovered three days after resolution of all symptoms. The median time to recovery among non-hospitalized symptomatic cases is 20 days (interquartile range: 15–29 days); among symptomatic cases who were hospitalized it is 26 days (interquartile range: 18–37 days).



\*Three days after reported resolution of diarrhea, cough, shortness of breath and fever. \*\* Includes cases who were interviewed about their date of recovery before a change in recovery definition on May

"This was last updated on 9/16; Data will be updated again as new information is available.

Oregon's Weekly Surveillance Summary Novel Coronavirus (COVID-19)



#### **Oregon Public Health Division**

Published September 23, 2020

### Weekly Care Facility, Senior Living Communities and Congregate Living Settings Report

OHA is publishing data on cases and deaths in care facilities, senior living communities, and congregate living settings that have three or more confirmed COVID-19 cases or one or more deaths (Table 5). Facilities with outbreaks that are considered resolved are moved to the closed outbreak list (Table 6). An outbreak is considered resolved if no new cases are identified for 28 days after the last case onset. Facilities will be removed from the closed outbreak list after 56 days. This list does not include correctional facilities.

In addition to the facilities listed, OHA is aware of 48 congregate settings of five or fewer beds that have three or more confirmed COVID-19 cases or one or more deaths. Because foster homes typically have relatively few residents, OHA follows the Oregon Department of Human Services practice in not naming these locations to protect patient privacy.

To date, there has been one death of a staff person who worked in a congregate care setting from COVID-19. To protect patient privacy, OHA does not report employee deaths by workplace or other potentially identifying information. Similar information will be released in the future in weekly reports only if OHA determines that such information, in addition to other information it releases, and information released by other agencies, like the Centers for Medicaid and Medicare Services, cannot be used to identify an individual.

Facility name	County	First reported	Total cases <sup>a</sup>	Total deaths <sup>a</sup>
Sun Terrace	Umatilla	7/15/2020	10	2
Miramont Pointe Assisted Living	Clackamas	7/19/2020	13	0
Wellsprings Assisted Facility	Malheur	7/20/2020	6	1
Touchmark in the West Hills	Washington	7/22/2020	6	0
Tierra Rose Care Center	Marion	7/28/2020	17	0
The Taft House	Multnomah	7/30/2020	7	0
Dallas Retirement Village	Polk	7/31/2020	6	2
Creekside Rehabilitation and Nursing	Multnomah	8/1/2020	49	6
Avamere Crestview of Portland	Multnomah	8/1/2020	29	2
Murray Highland Memory Care	Washington	8/1/2020	35	5
Morning Star Assisted Living and Memory Care	Washington	8/4/2020	21	8
French Prairie Nursing and Rehab	Marion	8/5/2020	85	9
Meadowbrook Place	Baker	8/9/2020	27	2
Maryville	Washington	8/9/2020	46	1
Country Meadows	Marion	8/10/2020	8	0
Gracelen Terrace	Multnomah	8/10/2020	11	0
Marquis Hope Village	Clackamas	8/13/2020	4	0
Redwood Heights	Marion	8/22/2020	7	0
Windsor Health and Rehab	Marion	8/24/2020	6	0

### Table 5. Active outbreaks in care facilities, senior living communities and congregate living settings with three or more confirmed COVID-19 cases or one or more COVID-19 related deaths (n=32)

Oregon's Weekly Surveillance Summary Novel Coronavirus (COVID-19)



#### **Oregon Public Health Division**

### Published September 23, 2020

Robison Health and Rehab Center	Multnomah	8/25/2020	3	0
Evergreen Memory Care Facility	Lane	8/25/2020	37	9
Regency Redmond	Deschutes	8/28/2020	3	0
Nyssa Gardens	Malheur	8/28/2020	6	0
Avamere at Sandy	Clackamas	8/31/2020	8	0
Pioneer Place	Malheur	8/31/2020	32	1
Umpqua Valley	Douglas	8/31/2020	3	0
Marquis Centennial	Multnomah	9/5/2020	37	0
Pacific Health and Rehab	Washington	9/5/2020	3	0
Melody Court Memory Care	Multnomah	9/5/2020	10	0
Springs at Willow Creek	Marion	9/9/2020	9	0
Heartwood Place	Marion	9/10/2020	9	0
Battlecreek Memory Care	Marion	9/18/2020	3	0
Total	-	-	556	48

<sup>a</sup>Case and death counts include all cases and deaths associated with the outbreak (e.g., staff, residents, close contacts)

### Table 6. Recently resolved outbreaks in care facilities, senior living communities and congregate living settings with three or more confirmed COVID-19 cases or one or more COVID-19 related death (n=54)

Facility name	County	First reported	Total cases <sup>a</sup>	Total deaths <sup>a</sup>
Brookdale River Valley - Tualatin	Clackamas	6/3/2020	12	0
Arcadia Senior Living	Multnomah	6/16/2020	11	1
Hidden Lakes Independent Living	Marion	6/18/2020	7	1
Laurelhurst Village Rehabilitation	Multnomah	6/18/2020	4	1
Farmington Square Salem Assisted Living	Marion	6/23/2020	34	8
Hawthorne Gardens	Multnomah	6/24/2020	26	4
Brookdale Assisted Living	Malheur	6/25/2020	37	5
Guardian Angel Homes	Umatilla	6/26/2020	18	1
Hillside Independent Living	Yamhill	6/30/2020	12	0
Gresham Post Acute Care & Rehab	Multnomah	7/6/2020	3	0
Capitol Manor	Polk	7/6/2020	9	0
Monterey Court	Clackamas	7/7/2020	22	5
Cedar Village	Marion	7/9/2020	3	0
Marquis Mt. Tabor	Multnomah	7/9/2020	7	0
Avamere Rehabilitation of Coos Bay	Coos	7/10/2020	5	0
Mt Bachelor Memory Care	Deschutes	7/11/2020	68	8
West Hills Health and Rehabilitation	Multnomah	7/13/2020	3	0
Hood River Care Center	Hood River	7/13/2020	4	0

Oregon's Weekly Surveillance Summary Novel Coronavirus (COVID-19)



Published September 23, 2020

### Oregon Public Health Division

Regency Hermiston	Umatilla	7/13/2020	97	14
Mountain Park Memory Care	Clackamas	7/14/2020	34	4
Dorian Place Assisted Living	Malheur	7/15/2020	23	3
Bend Transitional Care	Deschutes	7/19/2020	3	0
Forest Grove Rehabilitation and Care Center	Washington	7/19/2020	4	0
Tabor Crest	Multnomah	7/20/2020	24	3
Terwilliger Plaza	Multnomah	7/21/2020	12	0
Friendship Health Center	Multnomah	7/21/2020	4	0
Regency Park	Washington	7/23/2020	22	1
St. Andrews Memory Care	Multnomah	7/23/2020	22	0
Farmington Square Beaverton	Washington	7/23/2020	14	1
Harold Schnitzer Center for Living	Multnomah	7/24/2020	4	0
The Springs at Tanasbourne	Washington	7/26/2020	6	1
Marquis Forest Grove Assisted Living	Washington	7/28/2020	8	0
Emerson House	Multnomah	7/29/2020	46	5
Laurel Parc Bethany Village	Washington	7/29/2020	6	0
Avamere Rehabilitation of Oregon City	Clackamas	7/30/2020	3	0
Hillside Place	Lincoln	7/30/2020	28	4
Parkland Village	Yamhill	7/30/2020	4	1
Waterford Grand	Lane	7/30/2020	3	0
Pear Valley Senior Living	Jackson	7/30/2020	4	0
Rock of Ages	Yamhill	7/30/2020	38	2
O'hara's Manor	Multnomah	7/31/2020	30	2
Prestige Senior Living Orchard Heights	Polk	8/3/2020	3	0
Silver Creek Senior Living	Marion	8/5/2020	4	0
Life Care Rehabilitation	Yamhill	8/7/2020	21	1
Regency Village Prineville	Crook	8/8/2020	7	0
Lancaster Village	Marion	8/13/2020	7	1
Ashley Manor Hermiston	Umatilla	8/13/2020	13	0
Marquis Mill Park Post Acute Rehab	Multnomah	8/14/2020	3	0
Mary's Woods	Clackamas	8/15/2020	5	0
Providence Benedictine Mt. Angel	Marion	8/17/2020	7	0
Springs Clackamas Woods	Clackamas	8/20/2020	3	0
Prestige Care Milwaukie	Clackamas	8/31/2020	3	0
Riverside Manor	Malheur	8/21/2020	3	1

Oregon's Weekly Surveillance Summary Novel Coronavirus (COVID-19)

### Published September 23, 2020

Oregor	Oregon Public Health Division Published September 23, 202								
	Prestige Care Milwaukie	Clackamas	8/31/2020	3	0				
	Total	-	-	803	78				
	Total	-			78				

<sup>a</sup>Case and death counts include all cases and deaths associated with the outbreak (e.g., staff, residents, close contacts)

#### Weekly Workplace Outbreak Report

OHA is publishing data on cases in workplace outbreaks. Given a cluster of cases in space and time, within plausible incubation periods for the pathogen, OHA epidemiologists will consider cases to be related—i.e., part of a workplace outbreak—unless a more likely alternative source for acquisition is identified. Any suspected workplace outbreak is required to be reported to the local public health authority (see OAR 333-018-015). Local health department and tribal partners investigate to identify workplace outbreaks. This list of outbreaks will be updated as investigations continue, and we learn about epidemiologic links between cases. This list may not reflect all the workplace outbreaks in Oregon.

To protect privacy, OHA is only reporting workplace outbreaks with five or more cases and only for workplaces with at least 30 workers. If more than 50% of the workers are COVID-19 cases, specific case numbers will not be reported. Case counts include all persons linked to the outbreak, which may include household members and other close contacts. The list below includes active workplace outbreaks (Table 7), meaning that there has been a case within the past 28 days. Outbreaks that are resolved are moved to a separate table of resolved outbreaks (Table 8). Outbreaks are removed from the closed outbreak list after 56 days.

The presence of correctional facilities and food packing and agricultural worksites on this list highlights the challenges of controlling COVID-19 in settings where people must work or live in proximity. People of color are overrepresented in agricultural and correctional settings, contributing to the higher rates of COVID-19 observed in these groups. OHA publishes these data in response to public request, but with some concern that workers or staff members at these workplaces might be subject to discrimination.

State and local public health officials work intensively with staff at workplaces where outbreaks are identified to isolate sick workers, test and quarantine those who have been exposed and implement workplace changes to reduce risk of transmission. Unless otherwise noted, public health officials have determined that these workplaces, their workers and their products do not pose significant risk to the public. Workers of a business with a workplace outbreak should never be subjected to discrimination or excluded from patronizing other businesses. In fact, discriminating against workers or avoiding products might jeopardize the economic viability of essential local businesses.

Employers can support their workers with policies that ensure that ill workers are not in the workplace and are not penalized for taking sick leave. Employers should ensure that workers are aware of and understand these policies.

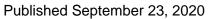
Nine COVID-19 deaths have been associated with the workplace outbreaks below. To protect patient privacy, OHA does not report employee deaths by workplace.

Table 7. Active workplace outbreaks with five or more confirmed COVID-19 cases (n=61	1)
--	----

Workplace	Address	County <sup>a</sup>	Investigation start date	Most recent onset	Total cases
Snake River Correctional Institution	777 Stanton Blvd, Ontario, OR 97914	Malheur	6/24/2020	9/16/2020	436

Oregon's Weekly Surveillance Summary Novel Coronavirus (COVID-19)

**Oregon Public Health Division** 



Oregon C2

Eastern Oregon Correctional	2500 Westgate, Pendleton, OR 97801	Umatilla	7/8/2020	9/12/2020	314
Lamb Weston	78153 Westland Road, Hermiston, OR 97838	Umatilla	6/16/2020	9/9/2020	186
Two Rivers Correctional	82911 Beach Access Rd, Umatilla, OR				
Institution	97882	Umatilla	6/24/2020	9/13/2020	110
Shearer's Foods	78035 Highway 207, Hermiston, OR 97838	Umatilla	6/26/2020	8/29/2020	72
Walmart Distribution Center	2650 US-395, Hermiston, OR 97838	Umatilla	6/30/2020	9/12/2020	65
Lamb Weston East	750 Columbia Ave NE, Boardman, OR 97818	97818 Morrow		9/13/2020	65
Amazon Troutdale	1250 NW Swigert Rd, Troutdale, OR 97060	Multnomah	5/21/2020	9/10/2020	62
Walmart	1350 N 1st St, Hermiston, OR 97838	Umatilla	7/9/2020	9/5/2020	57
Salem Hospital	890 Oak Street SE, Salem, OR 97301	Marion	5/27/2020	9/7/2020	43
Lamb Weston Boardman Pac Center	730 Columbia Ave NE, Boardman OR 97818	Morrow	7/1/2020	8/29/2020	43
J. Frank Schmidt & Son Co.	9500 SE 327th Ave, Boring, OR 97009	Clackamas	7/28/2020	9/2/2020	41
	20789 SW 115th Ave, Tualatin, OR		.,_0,_0_0		
Milgard Windows and Doors	97062	Washington	8/21/2020	9/13/2020	41
Good Shepherd Hospital	ital 610 NW 11th St, Hermiston, OR 97838 Umatilla		7/16/2020	9/1/2020	40
Columbia River Processing (TCCA)	79588 Rippe Rd, Boardman, OR Morrov 97013		6/16/2020	8/31/2020	40
Smith Frozen Foods, Inc.	101 E Depot St, Weston, OR 97886	n, OR 97886 Umatilla		9/16/2020	36
	441 W Antelope Rd, White City, OR				
Amy's Kitchen	97503	Jackson	7/28/2020	9/8/2020	35
Amazon Aumsville	4775 Depot Ct SE, Salem, OR 97317	Marion	5/21/2020	9/13/2020	34
Lamb Weston West	600 Columbia Ave NW, Boardman, OR 97818	Morrow	7/28/2020	8/31/2020	28
Independent Transport LLC	207 NW 1st St, Boardman, OR 97818	Morrow	7/28/2020	8/31/2020	26
Threemile Canyon Farms	75906 Threemile Rd, Boardman, OR 97818	Morrow	6/30/2020	9/6/2020	26
Classic Manufacturing	9325 SW Barber St, Wilsonville, OR 97206	Clackamas	7/28/2020	8/31/2020	25
Port of Morrow Warehousing	73336 Lewis and Clark Dr, Boardman, OR 97818	Morrow	8/1/2020	8/26/2020	22
The Kraft Heinz Company	175 NE 6th Ave, Ontario, OR 97914	Malheur	6/15/2020	8/27/2020	20
Beaverton Toyota	4300 SW Murray Blvd, Beaverton, OR 97005	Washington	8/27/2020	9/13/2020	18
Oregon State Hospital	2600 Center St NE, Salem, OR 97301	Marion	7/13/2020	9/2/2020	17
Gingerich Farms	29995 S Elisha Rd, Canby, OR 97013	Clackamas	8/18/2020	9/6/2020	17
CabDoor	2900 Pringle Rd SE Ste #150, Salem, OR 97302	Marion	7/24/2020	9/6/2020	15
McDonald's	245 Barnett Rd, Medford, OR 97504	Jackson	9/6/2020	9/14/2020	15
Pacific Seafood	16797 SE 130th Ave, Clackamas, OR 97015	Clackamas	7/29/2020	8/30/2020	14
	0,010	Shachannas	1,20,2020	0,00,2020	

Oregon's Weekly Surveillance Summary Novel Coronavirus (COVID-19)



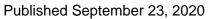
#### **Oregon Public Health Division**

### Published September 23, 2020

Home Depot	300 W Harper Rd, Hermiston, OR 97838	Umatilla	7/24/2020	9/7/2020	14
Timber Products Company	25 E McAndrews Rd, Medford, OR 97501	Jackson	8/19/2020	9/14/2020	13
Westside Drywall	2755 Pacific Hwy, Hubbard, OR 97032	Marion	8/21/2020	9/13/2020	13
Pacific Coast Fruit	201 NE 2nd Ave Ste 100, Portland, OR 97232	Multnomah	6/22/2020	9/7/2020	12
BrucePac	380 S Pacific Hwy, Woodburn, OR97071Marion		6/4/2020	9/12/2020	12
Boardman Foods Inc.			7/12/2020	9/1/2020	11
Ascentron	994 Antelope Rd, White City, OR 97503	03 Jackson		9/15/2020	10
J & J Snack Foods	103 E Depot St, Weston, OR 97886			9/1/2020	9
SDLA Courier Service	15000 N Lombard St, Portland, OR 97203 Multnomah		8/4/2020	9/8/2020	9
Don Pancho Authentic Mexican Food Work	97301 Marion		7/19/2020	9/7/2020	9
Amalgamated Sugar	105 E Main Street, Nyssa, OR 97913	Malheur	8/21/2020	9/14/2020	9
Cascade Acoustics	cs 19335 SW Teton Ave, Tualatin, OR Washing 97062		9/16/2020	9/14/2020	9
Ranch and Home	2500 S Hwy 395, Hermiston, OR 97838 Umatilla		9/3/2020	9/3/2020	8
	14301 SE Wallace Rd, Dayton, OR				
Bailey Nurseries	97114	Yamhill	9/9/2020	9/9/2020	8
Nissan of Salem	2755 Mission St SE, Salem, OR 97302	Marion	9/14/2020	9/15/2020	8
Pacific Seafood	450 NE Skipanon Dr, Warrenton, OR 97146	Clatsop	9/15/2020	9/17/2020	8
Ezequiel Labor Contracting	320 N Pacific Hwy #130, Woodburn, OR 97071	Marion	7/3/2020	8/28/2020	7
General Sheet Metal Works	16345 SE Evelyn St, Clackamas, OR 97015	Clackamas	8/30/2020	9/1/2020	7
Willamette Valley Fruit Company	2994 82nd Ave NE, Salem, OR 97305	Marion	8/4/2020	8/31/2020	7
Willamette Valley Pie Company	1651 Eska Way, Silverton, OR 97381	Marion	8/9/2020	8/29/2020	7
Marion Ag Service, Inc	7746 St Paul Hwy, St Paul, OR 97137	Marion	8/26/2020	9/4/2020	7
Kaiser Permanente Lancaster	2400 Lancaster Dr NE, Salem, OR 97305	Marion	7/19/2020	8/28/2020	6
West Coast Metals	17401 NE Halsey St, Ste B, Portland, OR 97230	Multnomah	8/29/2020	8/30/2020	6
Pacific Seafood	63501 Boat Basin Rd, Charleston, OR 97420	Coos	8/26/2020	8/31/2020	6
Beef Northwest Feeders	66407 Taggares Ln, Boardman, OR 97818	Morrow	8/10/2020	9/12/2020	6
WinCo Foods	7330 NE Butler St, Hillsboro, OR 97124	Washington	9/1/2020	8/29/2020	5
Dennis Uniform	135 SE Hawthorne Blvd, Portland, OR 97214	Multnomah	8/11/2020	8/31/2020	5
Freres Lumber	141 14th St, Lyons, OR 97358	Linn	8/16/2020	9/5/2020	5

Oregon's Weekly Surveillance Summary Novel Coronavirus (COVID-19)

**Oregon Public Health Division** 



Roseburg Forest Products	3064 Riddle Bypass, Riddle, OR 97469	Douglas	9/11/2020	9/15/2020	5
Panda Express Keizer	2675 Jorie Lane NE, Keizer, OR 97303	Marion	9/11/2020	9/15/2020	5
Lowes Distribution Center	1001 Reeves Pkwy, Lebanon, OR 97355	Linn	9/17/2020	9/15/2020	5

<sup>a</sup>County of workplace. COVID-19 cases may reside in multiple counties.

#### Table 8. Recently resolved workplace outbreaks with five or more confirmed COVID-19 cases (n=59)

Workplace	Address	County <sup>a</sup>	Investigation start date	Most recent onset	Total cases
	80796 N Highway 395, Hermiston, OR		0/10/0000		
Atkinson Staffing	97838	Umatilla	6/18/2020	8/21/2020	57
Hill Meat Company	1503 NW 50th Street, Pendleton, OR 97801	Umatilla	6/26/2020	8/13/2020	34
McDonalds	1320 N 1St, Hermiston, OR 97838	Umatilla	7/21/2020	8/25/2020	33
Pan American Berry Growers	6826 55th Ave NE, Salem, 97305	Marion	7/30/2020	8/11/2020	31
Teeny Foods	3434 NE 170th way, Gresham OR 97230	Multnomah	6/8/2020	8/15/2020	30
Norris Blueberry Farms	13900 Garden Valley Road, Roseburg, OR 97471	Douglas	6/25/2020	7/30/2020	27
Columbia Basin Onion	78727 Westland Rd, Hermiston, OR, 97838	Umatilla	8/1/2020	8/24/2020	26
Si Casa Express	502 Union Ave, Grants Pass, OR 97527	Josephine	8/10/2020	8/17/2020	21
Coca Cola Enterprises	9750 SW Barber St, Wilsonville, OR 97070	Clackamas	7/25/2020	8/2/2020	20
MJ's Labor Services	81822 North S Hwy 395, Hermiston, OR 97838		7/11/2020	8/24/2020	20
Norpac	2498 Madrona Ave SE, Salem, OR 97301	Marion	6/5/2020	8/3/2020	18
Imperfect Foods	16800 SE Evelyn St Ste 104, Clackamas, OR 97015	Clackamas	6/30/2020	8/19/2020	18
River Point Farms	34075 E. Walls Road, Hermiston, OR 97838	Umatilla	7/16/2020	8/13/2020	17
Asante Rogue Regional Medical Center	2825 E Barnett Rd, Medford, OR 97504	Jackson	7/8/2020	8/1/2020	17
Azure Standard	500 Azure Ln, Moro, OR 97039	Sherman	5/31/2020	8/1/2020	17
Carlton Farms	10600 NW Westside Rd, Carlton, OR 97111	Yamhill	7/19/2020	8/22/2020	17
Oregon Potato Company	650 Columbia Ave NE, Boardman, OR 97818	Morrow	6/26/2020	8/24/2020	17
Mission Linens	1331 NE 1st St, Bend, OR 97701	Deschutes	8/3/2020	8/9/2020	15
Stahlbush farms	3122 SE Stahlbush Island Farms, Corvallis, OR 97333	Linn	7/30/2020	8/10/2020	15
The Tofurky Company	602 Anchor Way, Hood River, OR 97031	Hood River	7/4/2020	7/29/2020	14
Bay Cities Brokerage	3505 Ocean Blvd SE, Coos Bay, OR 97420	Coos	7/17/2020	8/3/2020	11

Data are provisional and subject to change.

Page 19 of 31

Oregon's Weekly Surveillance Summary Novel Coronavirus (COVID-19)



### **Oregon Public Health Division**

#### Published September 23, 2020

Santos Labor Force	945 N Pacific Hwy, Woodburn, OR 97071	Marion	7/20/2020	8/7/2020	11
BasX Solutions	3500 SW 21st Pl, Redmond, OR 97756	Deschutes	8/15/2020	8/20/2020	11
Mercy Medical Center	2700 NW Stewart Pkwy, Roseburg, OR 97471	Douglas	8/3/2020	8/5/2020	10
Bright Wood Quality Millwork	335 NW Hess St, Madras, OR 97741	Jefferson	7/13/2020	8/8/2020	10
Walmart	1775 E Idaho Ave, Ontario, OR 97914	Malheur	7/1/2020	8/8/2020	10
Interfor	15555 S Hwy 211, Molalla, OR 97038	Clackamas	7/10/2020	8/21/2020	10
Family Health Associates	600 NW 11th St #E15, Hermiston, OR 97838		6/18/2020	8/4/2020	9
Roger Langeliers Construction Co			8/4/2020	8/6/2020	9
MacLaren Youth Correctional Facility	Youth Correctional 2630 N Pacific Hwy, Woodburn, OR 97071		6/26/2020	8/6/2020	9
AgriLabor	505 N 1st PI, Hermiston, OR 97838	Umatilla	6/24/2020	8/1/2020	9
Norpac	4755 Brooklake Rd NE, Salem, OR 97302	Marion	8/8/2020	8/14/2020	9
ESCO Group LLC	2770 NW Yeon Ave, Portland, OR 97210	Multnomah	8/16/2020	8/17/2020	9
Inn at Spanish Head	4009 SW Hwy 101, Lincoln City, OR 97367		8/20/2020	8/20/2020	9
Keystone RV Company	3000 Westgate, Pendleton, OR 97801	Umatilla	8/5/2020	8/25/2020	9
Townsend Farms	22815 NE Sandy Blvd, Fairview, OR 97024	Multnomah	7/10/2020	8/11/2020	8
Precision Cast Parts	5001 SE Johnson Creek Blvd, Portland, OR 97222	Clackamas	7/19/2020	8/22/2020	8
McDonald's	2115 S Hwy 395, Stanfield, OR 97875	Umatilla	7/24/2020	8/3/2020	7
Thomsen Orchards Inc.	1595 Eastside Rd, Hood River, OR 97031	Hood River	7/22/2020	8/3/2020	7
Columbia River Dairy	66653 Taggares Ln, Boardman, OR 97818	Morrow	7/31/2020	8/13/2020	7
Pacific Furniture Industries	21249 SW 115th Ave, Tualatin, OR 97062	Washington	8/27/2020	8/17/2020	7
Pacific Ag	2995 S First St, Hermiston, OR 97838	Umatilla	7/29/2020	8/25/2020	7
Fred Meyer	3300 Portland Rd, Newberg, OR 97132	Yamhill	7/23/2020	7/30/2020	6
DV8	5021 SE Powell Blvd, Portland, OR 97206	Multnomah	7/31/2020	8/3/2020	6
Oregon Spice Company	13320 NE Jarrett St, Portland, OR 97230	Multnomah	7/31/2020	8/4/2020	6
Mission Foods	3101 NE Orchard Ave, McMinville, OR 97128	Yamhill	7/2/2020	8/4/2020	6
Teufel Holly Farms Inc	160 SW Miller Rd, Portland, OR 97225	Washington	8/11/2020	8/4/2020	6
Safeway	80 NE Cedar St, Madras, OR 97741	Jefferson	8/9/2020	8/4/2020	6
Performance Insulation + Energy Services Inc	13939 SW Tualatin-Sherwood Rd, Sherwood, OR 97140	Washington	8/5/2020	8/6/2020	6

Oregon's Weekly Surveillance Summary Novel Coronavirus (COVID-19)

**Oregon Public Health Division** 

### Published September 23, 2020

	11 NW 4th Ave, Milton-Freewater, OR				
Garrett Packing Company	97862	Umatilla	8/12/2020	8/10/2020	6
Rosauers Supermarkets	1867 12th St, Hood River, OR 97031	Hood River	8/13/2020	8/13/2020	6
Surf Tides Resort	2945 NW Jetty Ave, Lincoln City, OR 97367	Lincoln	8/8/2020	8/14/2020	6
Domino's Pizza	10586 SE 32nd Ave, Milwaukie, OR 97222		8/13/2020	8/17/2020	6
	6280 Keizer Station Blvd, Keizer, OR				
In-N-Out Burger	97303	Marion	7/18/2020	7/29/2020	5
Dairy Queen	1140 N 1st St, Hermiston, OR 97838	Umatilla	8/7/2020	8/4/2020	5
Lead Point Business Services	16810 SE 120th Ave, Clackamas, OR 97015	Clackamas	7/31/2020	8/18/2020	5
Blue Mountain Lumber	44112 Rieth Rd, Pendleton, OR 97801	Umatilla	7/28/2020	8/2/2020	5
Goschie Farms	7365 Meridian Rd NE, Silverton, OR 97381	Marion	8/26/2020	8/23/2020	5
	2048 NE Stucki Rd, Hillsboro, OR				
Chipotle Mexican Grill	97124	Washington	8/30/2020	8/24/2020	5

### Weekly Schools Child Care Outbreak Report

OHA is publishing data on cases in school and child care settings. Given a cluster of cases in space and time, within plausible incubation periods for the pathogen, OHA epidemiologists will consider cases to be related—i.e., part of a school or child care outbreak—unless a more likely alternative source for acquisition is identified. Any suspected school or child care outbreak is required to be reported to the local public health authority (see OAR 333-018-015). Local health department and tribal partners investigate to identify outbreaks in these settings. This list of outbreaks will be updated as investigations continue, and as we learn about epidemiologic links between cases. This list may not reflect all of the outbreaks in school and child care settings in Oregon.

As of September 23, 2020, OHA will report child care outbreaks with 2 or more cases in child care settings with the capacity for more than 16 students. Previously, OHA reported school and child care outbreaks with five or more cases and in settings with at least 30 students. Case counts include all persons linked to the outbreak, which may include household members or other close contacts. The list below includes active school and child care outbreaks (Table 9), meaning that there has been a case within the past 28 days. Outbreaks that are resolved will be moved to a separate table (Table 10) of resolved outbreaks. Outbreaks will be removed from the list of resolved outbreaks after 56 days.

Facility	Address	County	Investigation start date	Most recent onset	Total cases
Adventure Club Daycare	464 Barger Dr, Eugene, 97030	Lane	09/21/2020	09/18/2020	3
Oregon Child Development Center	308 E 2nd St, Nyssa,	Malheur	09/16/2020	09/16/2020	4
Little Village Learning Center	445 High St SE #140, Salem, 97761	Marion	09/07/2020	09/13/2020	20
Blue Skies and Butterflies Daycare	15760 SW Davis Rd , Beaverton, 97351	Washington	09/08/2020	09/09/2020	3

#### Table 9. Active schools and child care facilities reporting COVID-19 outbreaks (n=6)

Oregon's Weekly Surveillance Summary Novel Coronavirus (COVID-19)

**Oregon Public Health Division** 



0					•	
	Mari's Place Childcare	865 NW Reiman Ave, Corvallis, 97266	Benton	09/04/2020	08/26/2020	3
	Faces of America Daycare	1687 Summer Street, Salem, 97756	Marion	08/24/2020	08/26/2020	5

#### Table 10. Recently resolved schools and child care facilities reporting COVID-19 outbreaks (n=1).

			Investigation	Most recent	Total
Facility	Address	County	start date	onset	cases
Trout Creek Bible Camp	38105 SE Gordon Creek Rd. Corbett, OR 97019	Multnomah	7/21/2020	8/3/2020	27

### Weekly COVID-19 Hospitalizations

OHA is publishing data on the number of COVID-19 hospitalizations by hospital in the prior week; data are from HOSCAP. Table 11 lists all hospitals which, at some time during the week reported, had 10 or more suspected/confirmed COVID-19 patients. The left column shows the highest number of suspected and confirmed COVID-19 hospitalized patients for each hospital between 9/14/2020 and 9/20/2020. The right column shows the highest number of confirmed COVID-19 patients hospitalized during the same time period.

#### Table 11. Hospitals reporting 10 or more COVID-19 patients.

Hospital	Maximum Patients (Suspected and confirmed)	Maximum Patients (Confirmed only)
Salem Health Hospital	29	19
Providence St. Vincent Medical Center	17	15
Providence Portland Medical Center	16	12
St. Charles Bend	14	<10
Legacy Mount Hood Medical Center	12	<10
Legacy Meridian Park Hospital	12	<10
OHSU Hospital	11	<10
Kaiser Permanente Westside Medical Center	11	11

The hospitals listed in Table 12 reported 1–9 suspected or confirmed COVID-19 patients between 9/14/2020 through 9/20/2020. Hospitals not listed in either table did not report any suspected or confirmed patients during the week.

#### Table 12. Hospitals reporting 1–9 COVID-19 patients.

Hospital
Adventist Health Portland
Asante Ashland Community Hospital
Asante Rogue Regional Medical Center
Asante Three Rivers Medical Center
Bay Area Hospital

Oregon's Weekly Surveillance Summary Novel Coronavirus (COVID-19)

### Oregon Public Health Division

Good Samaritan Regional Medical Center
Good Shepherd Health Care System
Hillsboro Medical Center
Kaiser Permanente Sunnyside Medical Center
Legacy Emanuel Medical Center
Legacy Good Samaritan Medical Center
Legacy Silverton Medical Center
McKenzie-Willamette Medical Center
Mercy Medical Center
Mid-Columbia Medical Center
OHSU Doernbecher Children's Hospital
PeaceHealth Sacred Heart MC at Riverbend
Providence Hood River Memorial Hospital
Providence Medford Medical Center
Providence Milwaukie Hospital
Providence Newberg Medical Center
Providence Willamette Falls Medical Center
Randall Children's Hospital at Legacy Emanuel
Samaritan Albany General Hospital
Samaritan Lebanon Community Hospital
Sky Lakes Medical Center
St. Alphonsus Medical Center - Ontario
St. Charles Madras
VA Portland Health Care System
Wallowa Memorial Hospital
Willamette Valley Medical Center

Health

Published September 23, 2020

Oregon's Weekly Surveillance Summary Novel Coronavirus (COVID-19)

**Oregon Public Health Division** 

Published September 23, 2020

#### Cases by ZIP Code

OHA is publishing data on cases at the ZIP code level (Table 13). To protect patient privacy, ZIP codes with small populations or small numbers of cases will be aggregated. Cases from ZIP codes with fewer than 1,000 people will be reported as one number. ZIP codes that have fewer than 10 cases will be reported as "1–9". ZIP codes with no cases will have a "0". ZIP code populations were retrieved from the 2010 US Census Bureau ZIP Code Tabulation Area.

#### Table 13. COVID-19 cases by ZIP code

ZIP code	Case count	Cases per 100,000
97002	48	853.6
97003	229	884.7
97004	23	524.2
97005	294	1180.4
97006	342	542.5
97007	321	479.4
97008	195	673.1
97009	62	798.8
97013	261	1150.4
97014	1-9	n/a
97015	174	891.3
97016	27	443.9
97017	1-9	n/a
97018	10	512.3
97019	34	1075.6
97021	1-9	n/a
97022	19	510.5
97023	48	488.2
97024	223	2177.3
97026	120	3145.5
97027	50	412.2
97030	490	1335.4
97031	192	1044.9
97032	114	2260.6
97034	68	359.7

Oregon's Weekly Surveillance Summary Novel Coronavirus (COVID-19)



### **Oregon Public Health Division**

97035	87	363.8
97038	100	661.7
97040	10	803.9
97041	33	1171.5
97042	18	615.8
97045	310	603.6
97048	28	418.5
97049	1-9	n/a
97051	47	294.5
97053	1-9	n/a
97054	1-9	n/a
97055	71	409.2
97056	28	243.5
97058	221	1114.0
97060	247	1163.7
97062	263	958.7
97063	1-9	n/a
97064	10	288.7
97067	13	608.0
97068	90	318.0
97070	155	739.6
97071	1021	3544.8
97078	257	1199.2
97080	523	1279.1
97086	215	826.6
97089	87	725.8
97101	26	685.3
97103	54	320.3
97106	27	593.4
97107	0	0
97110	1-9	n/a
97111	15	475.3
97112	0	0
97113	267	1886.3
97114	47	987.0
97115	23	555.7
97116	271	1124.3

Published September 23, 2020

Oregon's Weekly Surveillance Summary Novel Coronavirus (COVID-19)



### **Oregon Public Health Division**

97119	16	362.0
97121	1-9	n/a
97123	586	1315.8
97124	348	719.8
97127	28	748.7
97128	392	1084.6
97131	1-9	n/a
97132	156	551.7
97133	13	325.0
97136	1-9	n/a
97137	1-9	n/a
97138	20	199.6
97140	88	374.9
97141	33	251.1
97146	30	508.0
97148	19	557.8
97201	62	400.4
97202	162	417.9
97203	322	1037.3
97204	1-9	n/a
97205	21	273.2
97206	288	605.1
97209	124	829.4
97210	42	385.8
97211	178	569.5
97212	86	356.5
97213	137	468.9
97214	147	617.3
97215	105	641.2
97216	160	1026.0
97217	177	563.0
97218	178	1222.4
97219	163	421.1
97220	300	1052.8
97221	40	343.9
97222	209	597.5
97223	272	582.5

#### Published September 23, 2020

Oregon's Weekly Surveillance Summary Novel Coronavirus (COVID-19)



#### Oregon Public Health Division

97224	169	543.0
97225	133	550.1
97227	19	493.9
97229	227	389.9
97230	512	1288.0
97231	18	420.6
97232	39	340.0
97233	790	2006.8
97236	752	2040.6
97239	70	494.7
97266	370	1111.1
97267	164	531.8
97301	735	1373.4
97302	227	611.3
97303	423	1094.1
97304	285	1001.6
97305	758	1886.7
97306	238	869.9
97317	267	1096.3
97321	114	457.3
97322	182	534.7
97324	1-9	n/a
97325	40	604.8
97327	1-9	n/a
97330	138	332.8
97331	23	955.1
97333	59	276.0
97338	54	269.4
97341	1-9	n/a
97344	1-9	n/a
97347	1-9	n/a
97348	1-9	n/a
97351	87	844.1
97352	20	356.9
97355	97	339.0
97358	0	0
97360	1-9	n/a

Published September 23, 2020

Oregon's Weekly Surveillance Summary Novel Coronavirus (COVID-19)



### **Oregon Public Health Division**

97361	59	524.1
97362	56	1290.9
97365	313	2913.3
97366	10	684.9
97367	87	924.0
97368	1-9	n/a
97370	31	374.8
97374	12	227.9
97375	12	958.5
97376	1-9	n/a
97378	29	326.5
97380	13	530.8
97381	110	747.7
97383	57	594.6
97385	24	736.9
97386	19	140.0
97389	1-9	n/a
97391	18	336.8
97392	32	616.5
97394	1-9	n/a
97396	1-9	n/a
97401	156	385.0
97402	166	329.7
97403	33	283.9
97404	90	279.0
97405	70	156.8
97408	44	375.7
97411	1-9	n/a
97415	22	156.6
97417	1-9	n/a
97419	1-9	n/a
97420	61	222.0
97423	13	190.9
97424	35	198.9
97426	16	164.7
97431	1-9	n/a
97435	1-9	n/a

Published September 23, 2020

Oregon's Weekly Surveillance Summary Novel Coronavirus (COVID-19)



### **Oregon Public Health Division**

97437	1-9	n/a
97438	1-9	n/a
97439	22	153.4
97442	1-9	n/a
97443	1-9	n/a
97444	1-9	n/a
97446	32	665.0
97448	16	130.7
97449	0	0
97452	1-9	n/a
97454	0	0
97455	1-9	n/a
97456	1-9	n/a
97457	24	235.1
97458	1-9	n/a
97459	55	390.2
97462	12	304.7
97463	1-9	n/a
97465	1-9	n/a
97467	1-9	n/a
97469	1-9	n/a
97470	37	185.1
97471	44	151.2
97477	106	287.5
97478	135	364.8
97479	42	441.9
97487	17	201.2
97488	1-9	n/a
97495	1-9	n/a
97496	10	131.0
97497	0	0
97498	1-9	n/a
97499	1-9	n/a
97501	372	883.3
97502	114	411.6
97503	141	1339.3
97504	186	418.5

### Published September 23, 2020

Oregon's Weekly Surveillance Summary Novel Coronavirus (COVID-19)



### **Oregon Public Health Division**

97520	53	216.6
97523	10	159.6
97524	55	380.4
97525	17	369.5
97526	77	225.1
97527	77	228.4
97530	19	274.7
97532	1-9	n/a
97535	27	535.0
97537	17	245.7
97538	0	0
97539	1-9	n/a
97540	40	504.4
97541	1-9	n/a
97544	0	0
97601	115	512.0
97603	95	321.8
97623	1-9	n/a
97624	18	514.3
97630	27	529.8
97632	1-9	n/a
97633	13	955.2
97641	0	0
97701	206	349.2
97702	245	603.7
97703	105	316.4
97707	1-9	n/a
97708	1-9	n/a
97720	1-9	n/a
97734	21	753.8
97738	1-9	n/a
97739	20	181.5
97741	174	1460.7
97753	1-9	n/a
97754	57	306.9
97756	149	444.1
97759	25	397.2

Published September 23, 2020

Oregon's Weekly Surveillance Summary Novel Coronavirus (COVID-19)



### **Oregon Public Health Division**

97760	25	370.0
97761	304	7624.8
97801	572	2657.9
97813	10	768.0
97814	84	678.4
97818	341	8199.1
97820	0	0
97824	10	602.0
97826	25	2304.1
97827	14	532.7
97828	15	480.2
97836	11	554.7
97838	1528	6028.6
97844	130	3415.7
97845	1-9	n/a
97846	1-9	n/a
97850	379	2235.3
97862	148	1268.6
97865	1-9	n/a
97868	22	1105.0
97869	1-9	n/a
97875	127	4865.9
97882	457	5889.2
97883	10	404.4
97885	1-9	n/a
97886	12	1052.6
97913	245	4432.8
97914	1150	5988.0
97918	112	2468.6
Cases with unknown ZIP codes	158	n/a
ZIP codes with <1000 population		
data	568	n/a

#### Published September 23, 2020